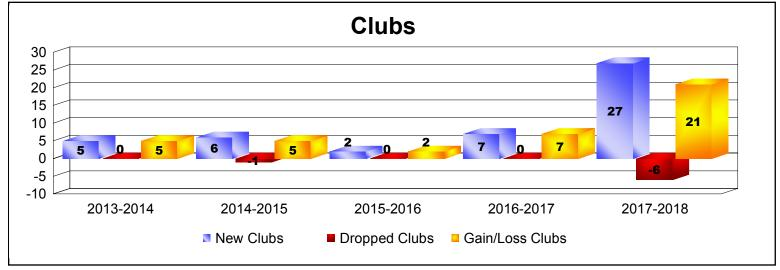
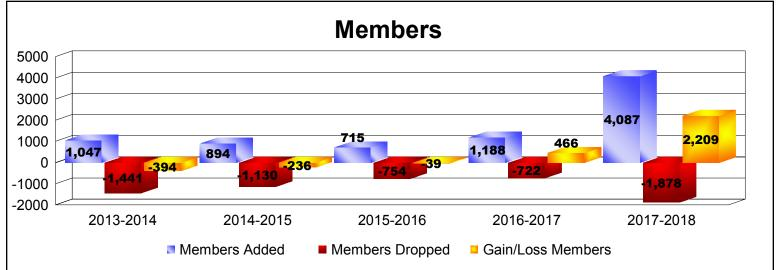
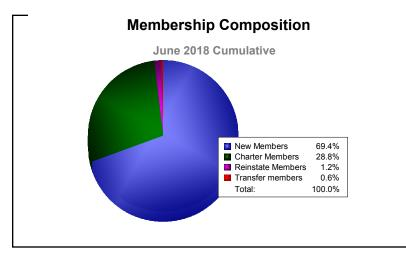
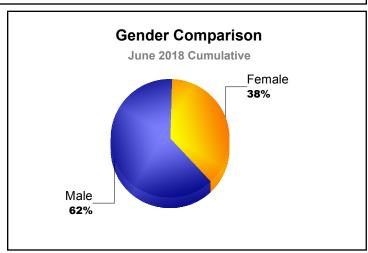
District 3231A3 As of June 2018 Cumulative

Year	New Clubs	Dropped Clubs	Gain/ Loss Clubs	New Members	Charter Members	Reinstate Members	Transfer Members	Total Member Added	Total Members Dropped	Gain/ Loss Members
2013-2014	5	0	5	727	183	105	32	1047	-1441	-394
2014-2015	6	-1	5	555	280	45	14	894	-1130	-236
2015-2016	2	0	2	560	66	71	18	715	-754	-39
2016-2017	7	0	7	897	221	51	19	1188	-722	466
2017-2018	27	-6	21	2835	1178	50	24	4087	-1878	2209
Average	9	-1	8	1115	386	64	21	1586	-1185	401









MBR0065 Page 1 of 1 8/27/2018 9:25:50AM